Heraeus

PRECIOUS **APPRAISAL**



Precious Metals





6th November 2023

GOLD 01

- SILVER 02
- PLATINUM 03
- PALLADIUM 04
- RHODIUM, RUTHENIUM, IRIDIUM 05
- **TRENDS AND INVESTMENTS** 06
- **ABOUT HERAEUS** 07

PRECIOUS METALS REVIEW Gold

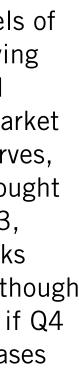
79 Au							
		CLOSE	WEEKLY CHANGE	HIGH	DATE	LOW	DATE
	\$/oz	1,990	0.52%	2,008	31/10/2023	1,970	01/11/2023
	€/oz	1,854	-0.85%	1,892	31/10/2023	1,853	03/11/2023

Gold stays steady as rates remain at 22-year high. At its latest meeting, the Federal Reserve left baseline interest rates unchanged last week at 5.25-5.50%, in line with market expectations. Chairman Jerome Powell has not ruled out further interest rate rises, and made clear that the Fed is not thinking about a pivot yet, but, on balance, sentiment appears more dovish. The gold price had a muted reaction to the FOMC meeting following the recent \$200 rally which peaked above \$2,000/oz, suggesting there is some fatigue in the gold market after being supported by safe-haven demand on the conflict in the Middle East. It is possible we will see some of this 'war premium' dissipate over the next few weeks, assuming there is no significant escalation in the conflict. This downside risk is compounded by improving sentiment towards risk assets and equities. The S&P 500 has fallen by 10% in the last three months, though it rallied by ~4% last week, coinciding with the stall in gold's rally. If the zone of resistance formed around \$1,980 holds, the gold price could bounce slightly higher. To sustainably move above \$2,000/oz, however, it may need a clearer signal from the Fed that cuts are coming, and the return of investors to ETFs which have seen outflows of >200 tonnes so far this year.

Central banks continue bullion-buying binge. Abnormally high levels of central bank buying may help to explain why the gold price is defying downward pressure from both US dollar strength and surging bond yields so far this year. This year, central banks, led by emerging market economies, have added 800 tonnes of gold to their collective reserves, 14% more than last year. China is the largest purchaser, having bought 181 tonnes this year, and following an increase of 57 tonnes in Q3, Poland has added the second-highest amount of gold. Central banks were forecast to show a strong bias towards gold buying this year, though they were not expected to match last year's record level. However, if Q4 is as strong as the previous quarter, global net central bank purchases would exceed last year's record of 1,082 tonnes.







6th November 2023

- GOLD 01
- SILVER 02
- PLATINUM 03
- PALLADIUM 04
- RHODIUM, RUTHENIUM, IRIDIUM 05
- **TRENDS AND INVESTMENTS** 06
- **ABOUT HERAEUS** 07

PRECIOUS METALS REVIEW Silver

47	Ag							
			CLOSE	WEEKLY CHANGE	HIGH	DATE	LOW	DATE
		\$/oz	23.14	2.00%	23.61	30/10/2023	22.54	01/11/2023
		€/oz	21.55	0.58%	22.27	30/10/2023	21.23	03/11/2023

Ethylene oxide production expansions should improve industrial silver demand. There have been a number of large-scale capacity additions for ethylene oxide (EO) production in the last 18 months. These plants use silver catalysts to produce EO and derivative products. BASF recently commenced production at its expanded plant in Belgium, while SABIC and INEOS have both recently constructed or expanded their production plants, adding to new silver catalyst demand. In addition to new capacity build, catalysts need changeouts over time, requiring top-up metal to account for losses during recycling. Demand for EO is likely to be softer this year, as requirements for the sterilisation of Covid-19 test kits are expected to fall. EO silver demand is categorised under 'other industrial' demand by The Silver Institute. This sector is forecast to grow by 7% this year to 144 moz, primarily driven by the EO market.

The silver price rose slightly last week to \$23.14/oz. The latest Commitments of Traders (COT) report shows that non-commercial speculators added long positions for a third straight week while shorts continued to be covered.



6th November 2023

- GOLD 01
- SILVER 02
- PLATINUM 03
- PALLADIUM 04
- **RHODIUM, RUTHENIUM, IRIDIUM** 05
- **TRENDS AND INVESTMENTS** 06
- **ABOUT HERAEUS** 07


PRECIOUS METALS REVIEW Platinum

78 P	Pt							
- 1			CLOSE	WEEKLY CHANGE	HIGH	DATE	LOW	DATE
		\$/oz	937	3.91%	945	31/10/2023	906	02/11/2023
		€/oz	873	2.48%	891	31/10/2023	859	02/11/2023

Asset integration boosts Impala's platinum production but stockpiles grow in Q3. Impala Platinum's Q3'23 platinum production was ~400 koz, a 34% increase year-on-year when including the newly acquired Royal Bafokeng Platinum (RBP) mines. On a like-for-like basis with Q3'22, platinum production rose by $\sim 13\%$. The acquisition of RBP will, in theory, improve production efficiency at the mines. Quarter-on-quarter, production remained steady at RBP assets, though this includes a lengthy stoppage in September, suggestive of a higher production rate year-on-year as the Styldrift shaft ramp-up continues. Impala's work-in-progress stock increased by 75 koz 6E (~38 koz Pt) in Q3 to 320 koz 6E (~160 koz Pt). The company expects stock levels to reach ~350 koz 6E by the end of H1'24, with this metal being drawn down by the end of 2025, deferring refined platinum production from 2023 into later years. This year, South African platinum supply is forecast to grow by 3% to 4.2 moz. This rate of growth is expected to be maintained in 2024, with production lifted to just over 4.3 moz.

Rand bulls were back in the driving seat last week. South Africa's government has laid out plans to firm-up its approach to cash-burning state-owned enterprises, though it stopped short of suggesting any moves towards privatisation. Eskom's debt relief package will be tightened and any bailout of Transnet, the state rail company, will require adherence to the government's new logistics sector roadmap. Traders saw this approach to greater fiscal discipline as a positive move, and the rand caught a bid against several major currencies. Against the dollar, the rand moved from 19.02 to 18.21 in the second half of the week. The platinum price has rallied by 8% since the first week in October, helped by the stronger rand, and last week gained \$35 to finish the week at \$937/oz.





6th November 2023

- GOLD 01
- SILVER 02
- PLATINUM 03
- PALLADIUM 04
- RHODIUM, RUTHENIUM, IRIDIUM 05
- **TRENDS AND INVESTMENTS** 06
- **ABOUT HERAEUS** 07

PRECIOUS METALS REVIEW Palladium

46 Pd							
		CLOSE	WEEKLY CHANGE	HIGH	DATE	LOW	DATE
	\$/oz	1,123	0.40%	1,159	30/10/2023	1,104	02/11/2023
	€/oz	1,044	-1.17%	1,092	30/10/2023	1,032	03/11/2023

North American palladium production could be lower than expected this

year. In 2022, North American palladium production fell 12% year-onyear to 740 koz, largely as a result of flood-related stoppages at Stillwater Mine in Montana. This year, output was estimated to return to ~820 koz as the operation returned to full capacity. However, production guidance for 2023 has now been revised down 10% by Sibanye-Stillwater, from ~370 koz to ~330 koz (guidance mid-point). Sibanye-Stillwater cites a number of operational challenges at Stillwater Mine that have impacted production, including labour availability and grade issues. As a result, palladium supply from North America may only marginally improve yearon-year to ~760 koz. Palladium production at other North American PGM operations is expected to be in line with forecasts. Globally, primary palladium supply is predicted to decline slightly year-on-year to around 6.3 moz, though the fall is primarily related to Russian supply.

The palladium price remained under pressure last week, and managed to hold just above \$1,120/oz.





6th November 2023

- GOLD 01
- SILVER 02
- PLATINUM 03
- PALLADIUM 04
- RHODIUM, RUTHENIUM, IRIDIUM 05
- **TRENDS AND INVESTMENTS** 06
- **ABOUT HERAEUS** 07

PRECIOUS METALS REVIEW Rhodium, Ruthenium, Iridium



Iridium and ruthenium production growing from Sibanye-Stillwater. The

latest production update shows that Sibanye-Stillwater's iridium output reached 16.8 koz in Q3'23. This represents a 5% increase year-on-year and the highest level since Q3'21. Similarly, ruthenium production from Sibanye-Stillwater grew 6% year-on-year in Q3'23 to 67.8 koz. At the company's South African operations, iridium and ruthenium production are 3% and 2% higher, respectively, year-to-date. Global supply of both metals is expected to increase modestly this year.

HODIUM	RUTHENIUM	IRIDIUM
4,650/oz	\$475/oz	\$5,450/oz
4,650/oz	\$475/oz	\$5,450/oz

The iridium and ruthenium prices stayed stable week-on-week last week. Rhodium saw some volatility, rising to \$4,950/oz before slipping back to where it started at \$4,650/oz.



6

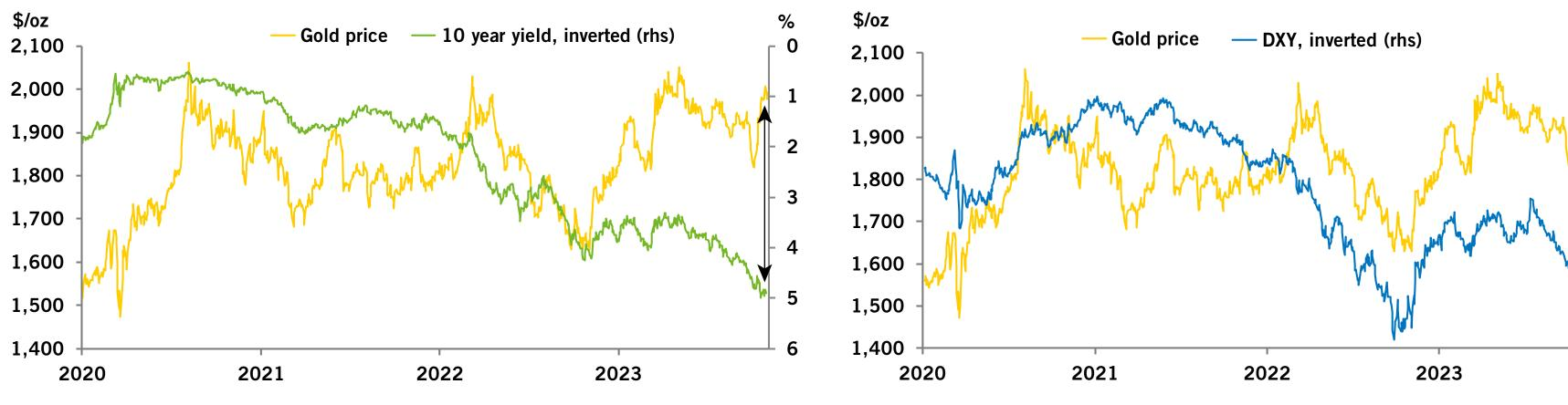


6th November 2023

- GOLD 01
- SILVER 02
- PLATINUM 03
- PALLADIUM 04
- RHODIUM, RUTHENIUM, IRIDIUM 05
- **TRENDS AND INVESTMENTS** 06
- **ABOUT HERAEUS** 07

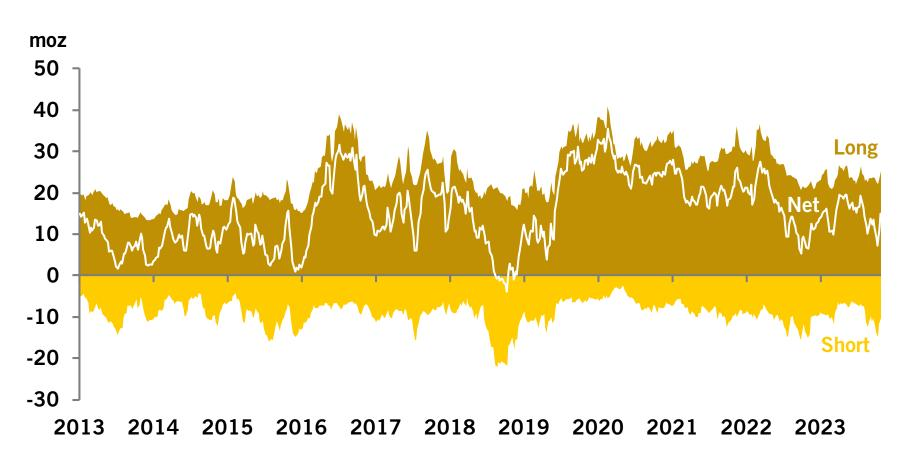
TRENDS AND INVESTMENTS

Gold vs. US 10-year yield



Source: SFA (Oxford), Bloomberg

Gold non-commercial speculative position

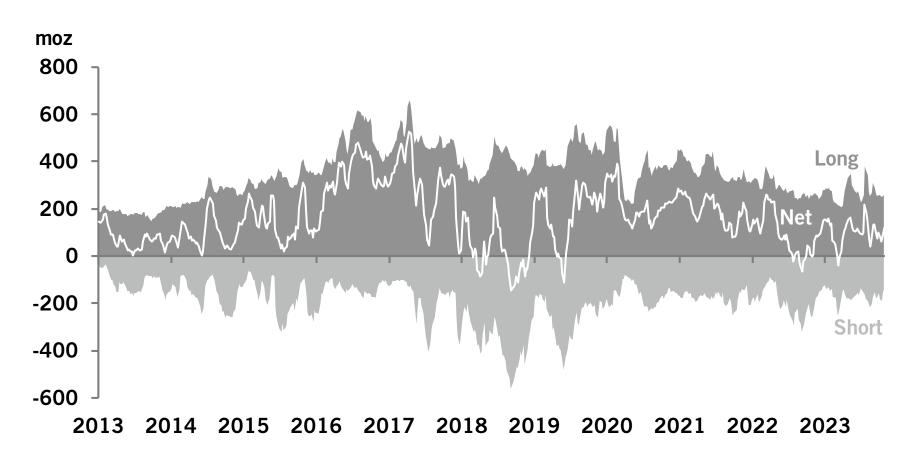


Source: SFA (Oxford), Bloomberg


Gold vs. US dollar strength index

Source: SFA (Oxford), Bloomberg

Silver non-commerical speculative position



Source: SFA (Oxford), Bloomberg



7

6th November 2023

- 01 GOLD
- 02 SILVER
- 03 PLATINUM
- 04 PALLADIUM
- 05 RHODIUM, RUTHENIUM, IRIDIUM
- 06 TRENDS AND INVESTMENTS
- 07 ABOUT HERAEUS

ABOUT HERAEUS

Learn more about important trends in the precious metals markets on a weekly basis with our Heraeus Precious Appraisal. **Please subscribe:** <u>www.herae.us/trading-market-report</u>.

Heraeus Precious Metals

Europe, Middle East, Africa & other regions Phone: +49 6181 35 2750 edelmetallhandel@heraeus.com

South East Asia Phone: +852 2773 1733 tradinghk@heraeus.com

USA Phone: +1 212 752 2180 tradingny@heraeus.com

China Phone: +86 21 3357 5658 <u>tradingsh@heraeus.com</u>

The Heraeus Group is a broadly diversified and globally leading family-owned technology company, headquartered in Hanau, Germany. The company's roots go back to a family pharmacy started in 1660. Today, Heraeus bundles diverse activities in the Business Platforms Metals and Recycling, Health, Semiconductor and Electronics as well as Industrials. Customers benefit from innovative technologies and solutions based on broad materials expertise and technological leadership.

Heraeus Precious Metals is globally leading in the precious metals industry. The company is part of the Heraeus Group and covers the value chain from trading to precious metals products to recycling. In addition to gold and silver, it also has extensive expertise in all platinum group metals.



The Heraeus Precious Appraisal is produced in collaboration with:

SFA (Oxford) Ltd

United Kingdom Phone: +44 1865 784366 www.sfa-oxford.com The Oxford Science Park, Oxford, United Kingdom, OX4 4GA



consulting analysts in tomorrow's commodities and technologies

Disclaimer

This document is being supplied to the recipient only, on the basis that the recipient is reasonably believed to be a professional market participant in the precious metals market. It is directed exclusively at entrepreneurs and especially not intended for the use of consumers.

The material contained in this document has no regard to the specific investment objectives, financial situation or particular need of any specific recipient or organisation. It is not provided as part of a contractual relationship. It is not and should not be construed as an offer to sell or the solicitation of an offer to purchase or subscribe for any investment or as advice on the merits of making any investment.

This report has been compiled using information obtained from sources that Heraeus and SFA (Oxford) Ltd ("SFA") believe to be reliable but which they have not independently verified. Further, the analysis and opinions set out in this document, including any forward-looking statements, constitute a judgment as of the date of the document and are subject to change without notice.

There is no assurance that any forward-looking statements will materialize. Therefore, neither SFA nor Heraeus warrants the accuracy and completeness of the data and analysis contained in this document.

Heraeus and SFA assume no liability for any losses or damages of whatsoever kind, resulting from whatever cause, through the use of or reliance on any information contained in this document. However, in so far as a liability claim exists under German law, Heraeus and SFA shall have unlimited liability for willful or grossly negligent breach of duty.

Unless expressly permitted by law, no part of this document may be reproduced or distributed in any manner without written permission of Heraeus. Heraeus specifically prohibits the redistribution of this document, via the internet or otherwise, to non-professional or private investors and neither Heraeus nor SFA accepts any liability whatsoever for the actions of third parties in reliance on this document.

8