

5th February 2024

| 01 | MARKET SPOTLIGHT |
|----|-----------------------------|
| 02 | GOLD |
| 03 | SILVER |
| 04 | PLATINUM |
| 05 | PALLADIUM |
| 06 | RHODIUM, RUTHENIUM, IRIDIUM |
| 07 | TRENDS AND INVESTMENTS |
| | |

ABOUT HERAEUS

MARKET SPOTLIGHT

Vehicle electrification is not necessarily one-way traffic for PGMs

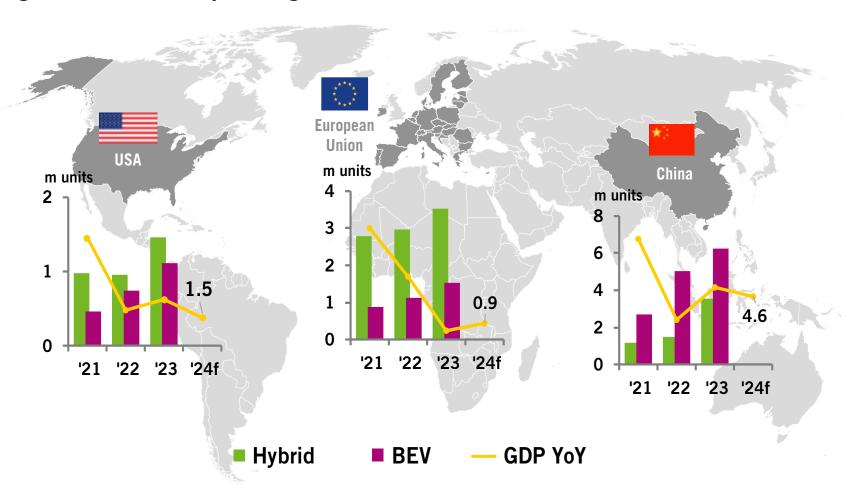
Slower BEV sales growth incentivises hybrids to pick up the slack. The Tesla Model Y was 2023's best-selling passenger vehicle with 1.24 million units sold. BEV sales are forecast to grow faster than the growth in the total light-vehicle market this year, and this is expected to cut global palladium autocatalyst demand by 5% to 7.4 moz, potentially weakening prices further. There are a number of risks to this growth in BEVs, however, that could lessen palladium's downside if consumers move in greater numbers to catalyst-containing hybrids (mild, full & plug-in).

Policy changes could check BEV's accelerated growth. In Europe, Germany has cut subsidies for business and personal BEV purchases, and France's revamped government schemes exclude most cheap Chinese models. BEV sales in Europe grew by 37% year-on-year last year, while hybrids (HEVs + PHEVs) saw more moderate growth of 19% year-on-year, albeit with more than twice the sales volumes of 3.53 million units vs. 1.54 million for non-catalysed cars (source: ACEA). With reduced financial support in major markets this year, the growth rate of EV sales could slow, though it is likely to remain robust.

US automakers are tempering **BEV** production plans. Ford has halved its F-150 Lightning production plans, and GM has delayed production rampup for at least three BEV models and lowered its cumulative BEV production goal of 400,000 units by the end of this year. The US market is experiencing more obstacles to adoption than other major auto markets, many of which PGM-loaded hybrids can overcome, e.g. range and cost. PHEVs can easily deliver more than 500 miles of range while BEVs generally fall short of this, and do not meet consumer expectations. While IRA credits can apply to both BEVs and PHEVs, hybrids have consistently lower upfront costs. These factors contributed to sales growth and volumes of hybrids outperforming BEVs in the US market in 2023.

Alternatively, recessions mean lower total car sales but BEVs could be less impacted. The data suggests premium light-vehicles' sales tend to hold up better in recessions that non-premium vehicles. If the US and Europe were to slip into a recession this year, counterintuitively this could favour BEVs over ICE vehicles, as BEVs tend to occupy a higher price bracket. A recession would likely have a net negative impact on autocatalyst PGM demand, as total vehicle production numbers would fall, and this could be compounded by increasing non-catalysed vehicle market shares.

Regional electrified passenger car sales



Source: SFA (Oxford), Bloomberg, Argonne Laboratory, ACEA, Eurostat, BEA. Note: China and EU data records passenger car sales. US data counts light vehicles. Bloomberg consensus GDP forecast for 2024.

3

PRECIOUS APPRAISAL

5th February 2024

| 01 | M | ΔR | KFT | SPO |)TI | ICH. |
|----|---|---------|-----|-------|----------|------|
| U | | $H \Pi$ | | 3 6 1 | <i>]</i> | |

- 02 GOLD
- 03 SILVER
- 04 PLATINUM
- 05 PALLADIUM
- 06 RHODIUM, RUTHENIUM, IRIDIUM
- 07 TRENDS AND INVESTMENTS
- 08 ABOUT HERAEUS

PRECIOUS METALS REVIEW Gold

| 79 | | | | | | | |
|------------------------|-------|-------|---------------|-------|------------|-------|------------|
| Au Gold 196,9805 | | CLOSE | WEEKLY CHANGE | HIGH | DATE | LOW | DATE |
| | \$/oz | 2,036 | 0.90% | 2,065 | 01/02/2024 | 2,021 | 29/01/2024 |
| | €/oz | 1,888 | 1.64% | 1,902 | 01/02/2024 | 1,871 | 29/01/2024 |

Central banks were significant gold buyers again in 2023. Net demand from central banking institutions was just 4% lower last year than the record set in 2022 (source: World Gold Council). Of the 1,037 tonnes added to national reserves in 2023, 225 tonnes went to China. The second-largest contributor was Poland, which added 130 tonnes in the last year. It is likely that Poland will continue to add to its gold reserves as it aims to have 20% of its international reserves as gold. By the end of the year, gold made up 12%. Central bank gold-buying activity is still expected to be in excess of long-term averages, but it is possible buying may be slightly lower again. Elevated geopolitical risks and de-dollarisation schemes should help to maintain momentum among emerging market banks and the People's Bank of China, which was the largest gold buyer last year.

The Fed's rate hold is an apparently bearish one for gold. As expected, the Federal Reserve held its interest rate steady in last week's decision. The surprise was Jerome Powell's comments that seemed to rule out a cut to rates in March, contrary to market expectations. The official statement said it would not be appropriate to cut rates until the committee had "gained greater confidence that inflation is moving sustainably towards 2%". The stance is unlikely to change unless there is a deterioration in economic data between now and March. If CPI readings do come in cooler in the next two months, gold could begin to trend higher before a larger move in the event of a cut, as it would weaken the US dollar.

The gold price showed surprising strength in the face of the Fed's decision mid-week; perhaps a sign that traders are not buying what the Fed is selling. On Friday however, gold was beaten lower by a surge in the US dollar following a remarkably strong payroll reading from the US. By close of the markets on Friday, gold finished slightly higher at \$2,036/oz.

5th February 2024

| 01 | MΔ | RKFT | SPOT | ICH. |
|----|-------|------|-----------|------|
| UI | IVI A | | 3 F U I I | |

- 02 GOLD
- 03 SILVER
- 04 PLATINUM
- 05 PALLADIUM
- 06 RHODIUM, RUTHENIUM, IRIDIUM
- 07 TRENDS AND INVESTMENTS
- 08 ABOUT HERAEUS

PRECIOUS METALS REVIEW

Silver



Another year of record solar silver demand is anticipated. Installations of solar panels exceeded expectations in 2023. Initial estimates of 413 GW for global photovoltaic additions have been revised higher to about 443 GW (source: BNEF). China led the way, contributing about half of the total, while installations in the US also had a record year as equipment prices fell and the IRA added new subsidies. The huge rollout of new installations propelled solar silver demand to 190 moz last year (source: The Silver Institute). This year, growth should largely continue, possibly taking solar demand over 200 moz. One risk to growth could be the reinstatement of anti-dumping tariffs for certain Asian solar equipment in the US from April. However, compared with China, fluctuations in demand in other markets may be just a drop in the ocean of solar silver demand. Total industrial silver demand is forecast to reach record levels this year of 690 moz, an increase of 4% year-on-year (source: The Silver Institute).

The silver price was choppy last week, but failed to hold above \$23/oz by the end of Friday's trading thanks to the strengthened US dollar.

5th February 2024

| 01 | l M | IAR | KF | 12 T | TNC | LIG | H1 |
|----|-------|-----|----|------|-----|-----|----|
| · | 1 1 1 | | | | | | |

- 02 GOLD
- 03 SILVER
- 04 PLATINUM
- 05 PALLADIUM
- 06 RHODIUM, RUTHENIUM, IRIDIUM
- 07 TRENDS AND INVESTMENTS
- 08 ABOUT HERAEUS

PRECIOUS METALS REVIEW

Platinum

| 78 | | | | | | | | |
|---------------------------|-------|-------|---------------|------|------------|-----|------------|--|
| Pt Platinum 185.084 | 88 | CLOSE | WEEKLY CHANGE | HIGH | DATE | LOW | DATE | |
| | \$/oz | 896 | -2.41% | 937 | 31/01/2024 | 894 | 02/02/2024 | |
| | €/oz | 831 | -1.70% | 862 | 31/01/2024 | 828 | 02/02/2024 | |

South Africa's platinum production is forecast to fall slightly this year to 3.9 moz as producers battle with higher costs and lower PGM prices. Impala's 11 shaft will soon be back in production. The shaft, which is one of Impala's most productive in the Rustenburg Lease Area, has been closed since the end of November 2023 following a fatal incident. The company estimates that the closure reduced Group output by 30 koz 6E PGMs, and that it will lose another 30 koz in the next six months (total impact of 60 koz 6E PGMs, or ~33 koz of platinum). The shaft has started to ramp up back to 60% production, with full production expected in April. Therefore, in the larger, regional context, the impact of the shaft closure is relatively small.

Similarly, Glencore's Canadian operations reported a 25% decline in platinum output last year, as it fell to 25 koz. Glencore's platinum is produced as a by-product from its nickel mines and represents only around 8% of the 280 koz of platinum that North America is estimated to have produced in 2023. Output from Glencore is forecast to grow this year as its operations recover from industrial action in 2022, though its contribution to regional supply will remain small.

5th February 2024

| 01 | MΔ | RKFT | SPOT | ICH. |
|----|-------|------|-----------|------|
| UI | IVI A | | 3 F U I I | |

- 02 GOLD
- 03 SILVER
- 04 PLATINUM
- 05 PALLADIUM
- 06 RHODIUM, RUTHENIUM, IRIDIUM
- 07 TRENDS AND INVESTMENTS
- 08 ABOUT HERAEUS

PRECIOUS METALS REVIEW

Palladium



Russian palladium supply is forecast to fall again in 2024. Nornickel's palladium production declined by 4% to 2.69 moz year-on-year in 2023, and the company expects refined output to fall again this year, into the range of 2,296-2,451 koz. This would be the lowest palladium production volume from Russia in more than 25 years. Nornickel has consistently beaten its announced production forecasts for PGMs in recent years. For 2023, the company's upper guidance for palladium output was 2.562 koz; thus by year-end it had exceeded this by 5%. However, this could be the year that production does not beat guidance. Major smelter maintenance has been postponed from last year into Q1'24, and sanctions' impacts on productivity are potentially significant reasons to expect production to be crimped. The palladium market is forecast to be in a smaller deficit this year than in 2023, though the risk to this slightly looser market is an underperformance on the demand side balancing the market, which could push the palladium price lower.

Like platinum, palladium closed the week's trading lower week-on-week at \$937/oz.

5th February 2024

| 01 | MΛ | RKFT | SPOTI | ICHI |
|----|-------|------|-----------|-----------|
| UI | IVI A | RNEI | 2 L N I I | _ U U |

- 02 GOLD
- 03 SILVER
- 04 PLATINUM
- 05 PALLADIUM
- O6 RHODIUM, RUTHENIUM, IRIDIUM
- O7 TRENDS AND INVESTMENTS
- 08 ABOUT HERAEUS

PRECIOUS METALS REVIEW

Rhodium, Ruthenium, Iridium



| | RHODIUM | RUTHENIUM | IRIDIUM | |
|-------------------------|------------|-----------|------------|--|
| Reporting Week | \$5,000/oz | \$455/oz | \$5,500/oz | |
| Previous Edition | \$5,200/oz | \$445/oz | \$5,500/oz | |

Iridium catalyst-powered electrolysers seem to be popular in Europe.

Proton exchange membrane (PEM) electrolysers use iridium and platinum catalysts. Several electrolyser technologies with different capital costs, lifetimes and efficiencies compete in this expanding market. Alkaline (non-PGM) technologies have captured most of the market and make up 90%+ of Chinese green hydrogen production capacity. However, in Europe most new installations and projects are now PEM-powered, which should support iridium demand over the next decade as these projects come online. Germany is a leader in the green hydrogen space. Last month, the German government signed a \$90 million agreement with Australia to develop hydrogen infrastructure and is aiming to massively increase production to meet EU goals by 2035.

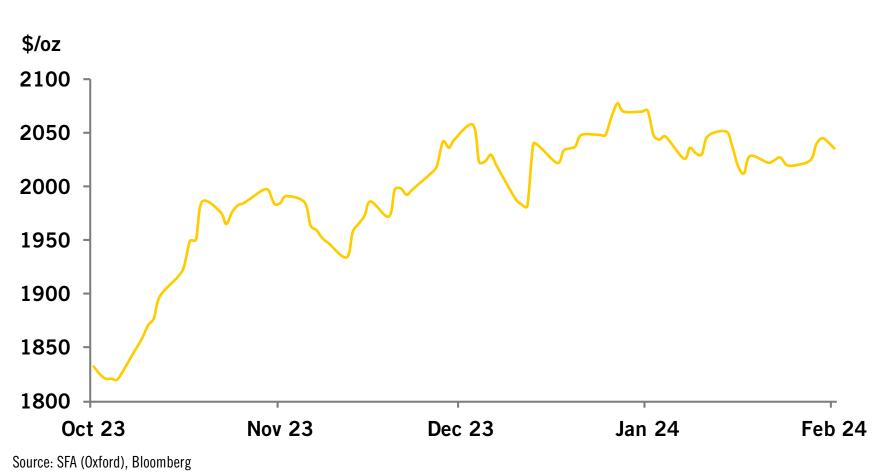
Last week the iridium price remained stable, while ruthenium retuned to \$455/oz after dipping during January. The rhodium price declined slightly but remains in the trading range established since July 2023.

5th February 2024

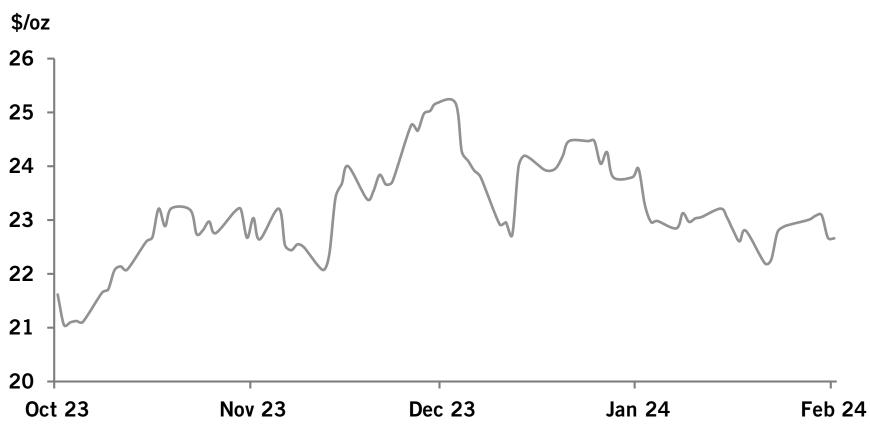
- MARKET SPOTLIGHT
- GOLD
- SILVER
- **PLATINUM**
- PALLADIUM
- RHODIUM, RUTHENIUM, IRIDIUM
- TRENDS AND INVESTMENTS
- **ABOUT HERAEUS**

TRENDS AND INVESTMENTS

Gold price

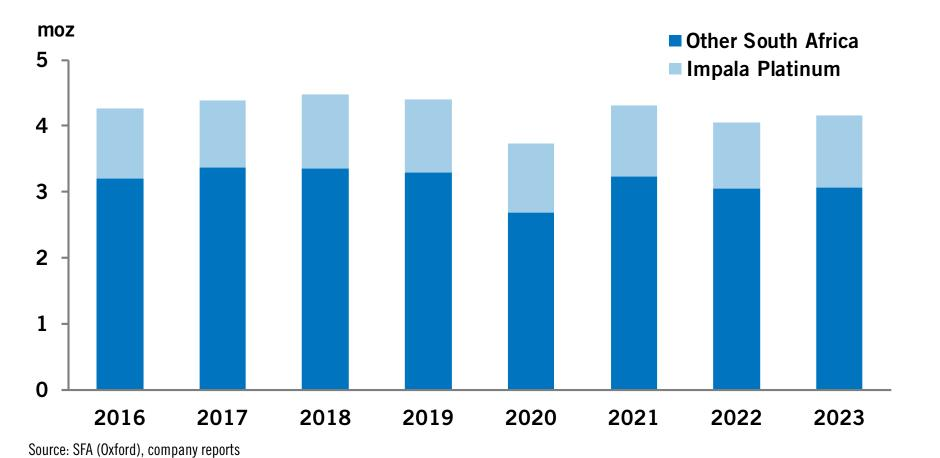


Silver price

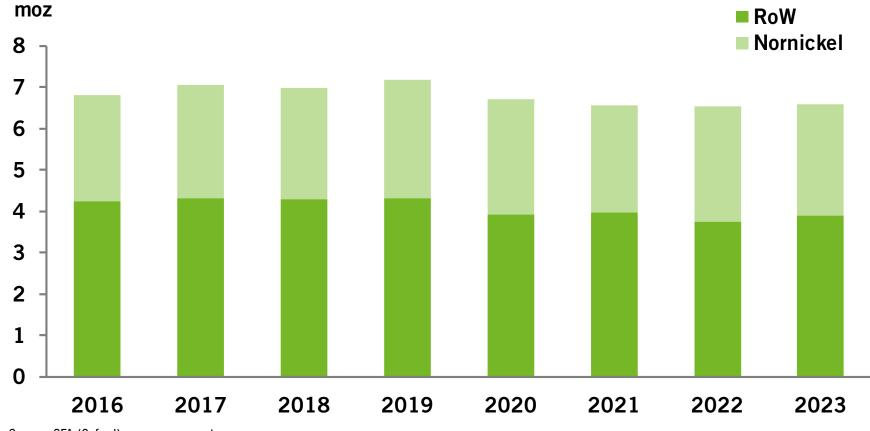


Source: SFA (Oxford), Bloomberg

South Africa platinum production



Global palladium production



Source: SFA (Oxford), company reports

5th February 2024

| 01 | MARKET SPOTLIGHT |
|----|------------------|
| 02 | GOLD |
| 03 | SILVER |
| 04 | PLATINUM |
| 05 | PALLADIUM |
| | |

RHODIUM, RUTHENIUM, IRIDIUM

TRENDS AND INVESTMENTS

08 ABOUT HERAEUS

ABOUT HERAEUS

Learn more about important trends in the precious metals markets on a weekly basis with our Heraeus Precious Appraisal. **Please subscribe:** www.herae.us/trading-market-report.

Heraeus Precious Metals

Europe, Middle East, Africa & other regions

Phone: +49 6181 35 2750 tradinghu@heraeus.com

South East Asia

Phone: +852 2773 1733 tradinghk@heraeus.com

USA

Phone: +1 212 752 2180 tradingny@heraeus.com

China

Phone: +86 21 3357 5658 tradingsh@heraeus.com



The Heraeus Group is a broadly diversified and globally leading family-owned technology company, headquartered in Hanau, Germany. The company's roots go back to a family pharmacy started in 1660. Today, Heraeus bundles diverse activities in the Business Platforms Metals and Recycling, Health, Semiconductor and Electronics as well as Industrials. Customers benefit from innovative technologies and solutions based on broad materials expertise and technological leadership.

Heraeus Precious Metals is globally leading in the precious metals industry. The company is part of the Heraeus Group and covers the value chain from trading to precious metals products to recycling. In addition to gold and silver, it also has extensive expertise in all platinum group metals.

The Heraeus Precious Appraisal is produced in collaboration with:

SFA (Oxford) Ltd

United Kingdom Phone: +44 1865 784366

www.sfa-oxford.com

The Oxford Science Park,
Oxford, United Kingdom, OX4 4GA



Disclaimer

This document is being supplied to the recipient only, on the basis that the recipient is reasonably believed to be a professional market participant in the precious metals market. It is directed exclusively at entrepreneurs and especially not intended for the use of consumers.

The material contained in this document has no regard to the specific investment objectives, financial situation or particular need of any specific recipient or organisation. It is not provided as part of a contractual relationship. It is not and should not be construed as an offer to sell or the solicitation of an offer to purchase or subscribe for any investment or as advice on the merits of making any investment.

This report has been compiled using information obtained from sources that Heraeus and SFA (Oxford) Ltd ("SFA") believe to be reliable but which they have not independently verified. Further, the analysis and opinions set out in this document, including any forward-looking statements, constitute a judgment as of the date of the document and are subject to change without notice.

There is no assurance that any forward-looking statements will materialize. Therefore, neither SFA nor Heraeus warrants the accuracy and completeness of the data and analysis contained in this document.

Heraeus and SFA assume no liability for any losses or damages of whatsoever kind, resulting from whatever cause, through the use of or reliance on any information contained in this document. However, in so far as a liability claim exists under German law, Heraeus and SFA shall have unlimited liability for willful or grossly negligent breach of duty.

Unless expressly permitted by law, no part of this document may be reproduced or distributed in any manner without written permission of Heraeus. Heraeus specifically prohibits the redistribution of this document, via the internet or otherwise, to non-professional or private investors and neither Heraeus nor SFA accepts any liability whatsoever for the actions of third parties in reliance on this document.